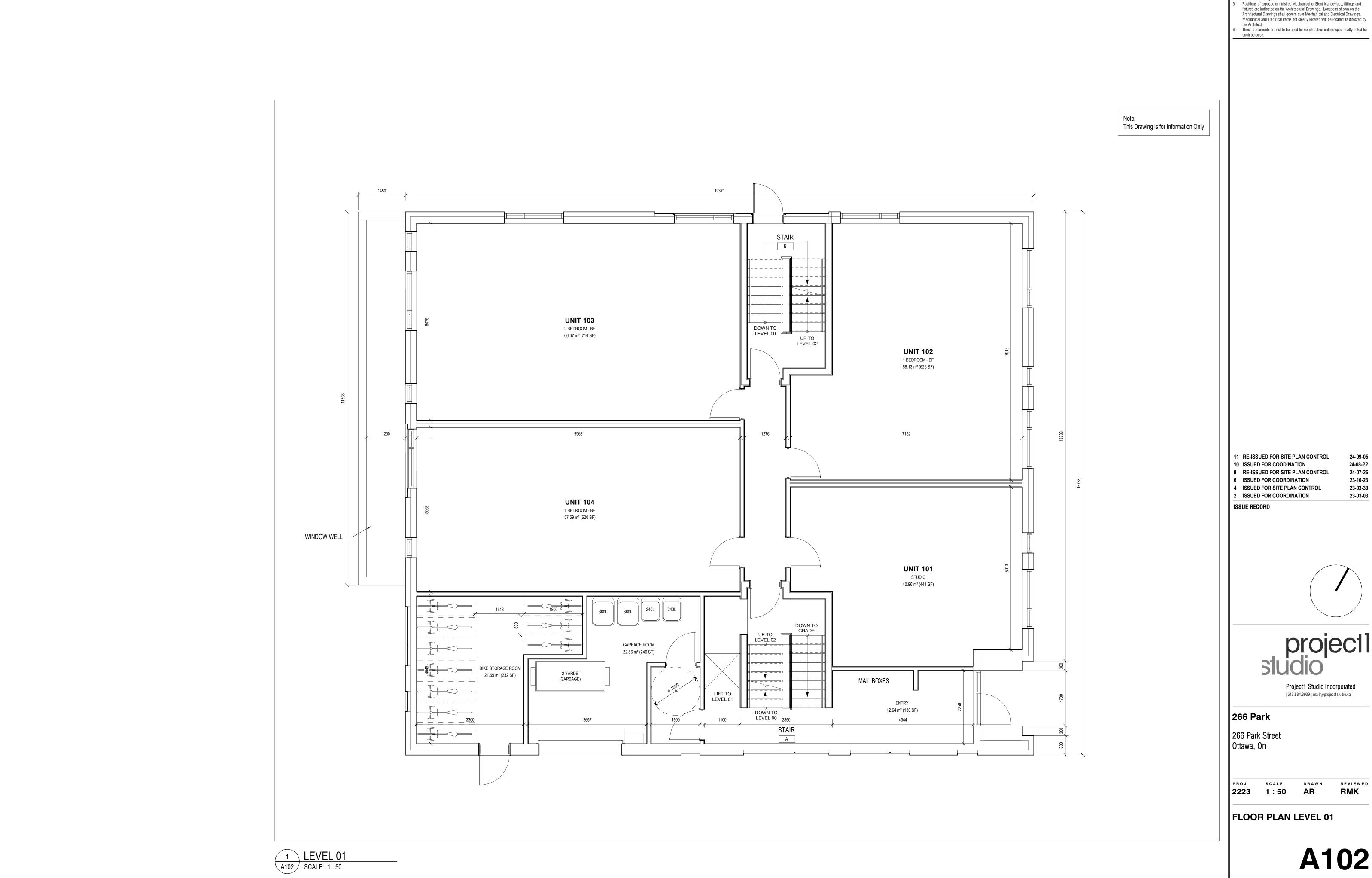


This drawing is the property of the Architect and may not be reproduced or used without the expressed consent of the Architect.

Drawings are not to be scaled. The Contractor is responsible for checking and verifying all levels and dimensions and shall report all discrepancies to the

Architect and obtain clarification prior to commencing work.

Upon notice in writing, the Architect will provide written/graphic clarification or



This drawing is the property of the Architect and may not be reproduced or used without the expressed consent of the Architect.

Drawings are not to be scaled. The Contractor is responsible for checking and verifying all levels and dimensions and shall report all discrepancies to the

Architect and obtain clarification prior to commencing work.


Upon notice in writing, the Architect will provide written/graphic clarification or supplementary information regarding the intent of the Contract Documents.

The Architectural drawings are to be read in conjuction with all other Contract Documents including Project Manuals and the Structural, Mechanical and Electrical Drawings. Positions of exposed or finished Mechanical or Electrical devices, fittings and fixtures are indicated on the Architectural Drawings. Locations shown on the

Architectural Drawings shall govern over Mechanical and Electrical Drawings. Mechanical and Electrical items not clearly located will be located as directed by

These documents are not to be used for construction unless specifically noted for

11 RE-ISSUED FOR SITE PLAN CONTROL



24-09-05 24-08-??

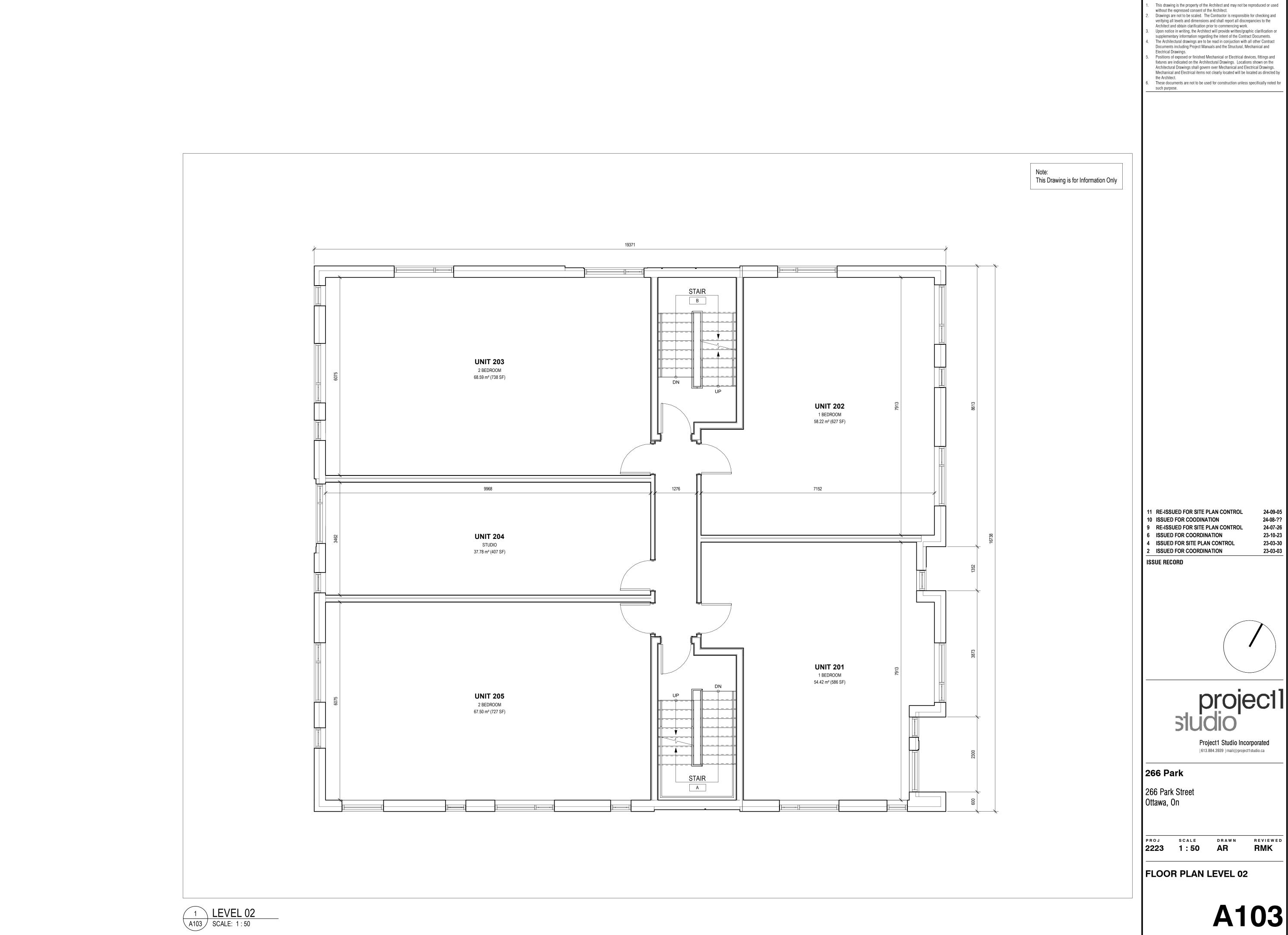
24-07-26

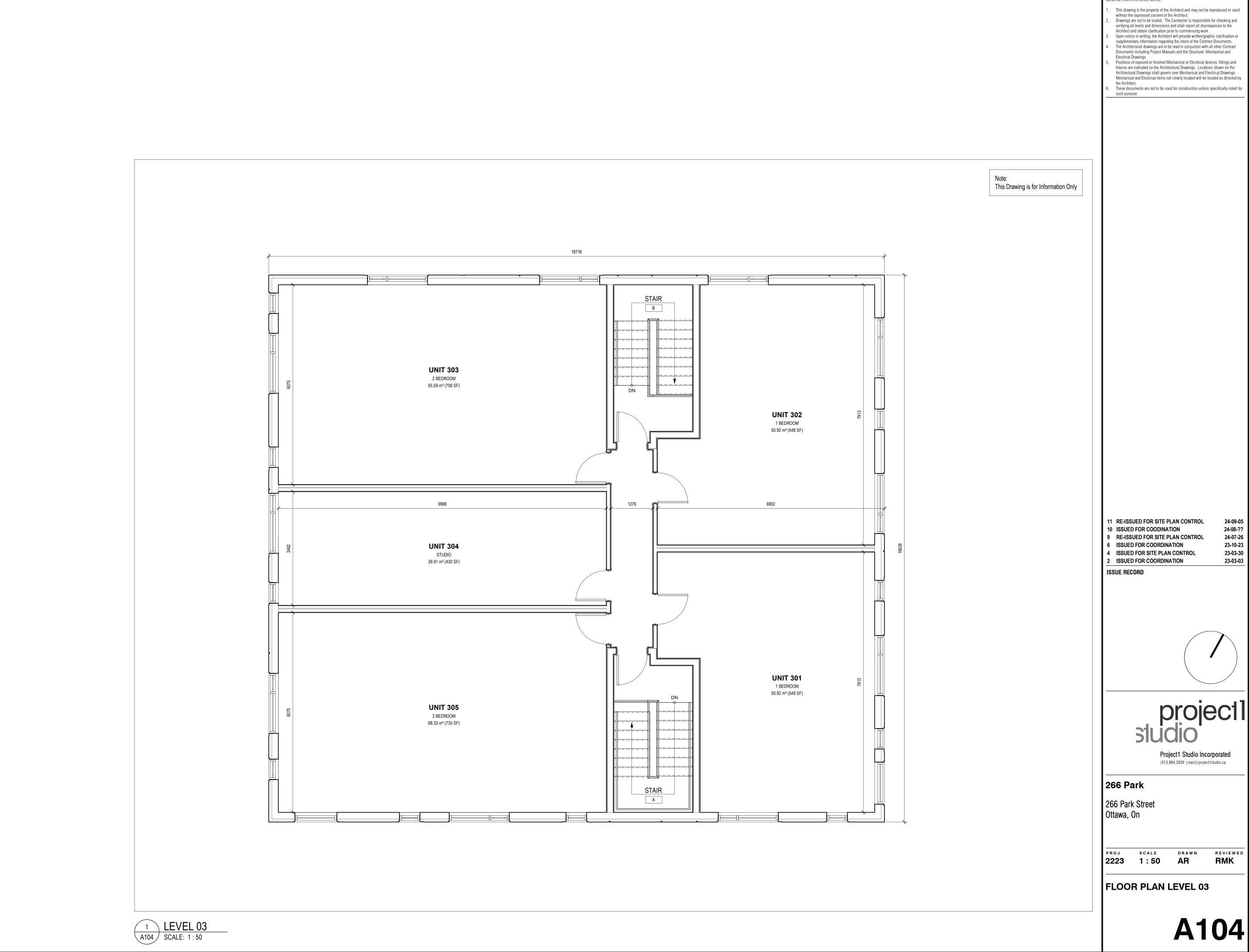
23-10-23 23-03-30

23-03-03



Project1 Studio Incorporated | 613.884.3939 | mail@project1studio.ca





GENERAL ARCHITECTURAL NOTES: This drawing is the property of the Architect and may not be reproduced or used without the expressed consent of the Architect.

Drawings are not to be scaled. The Contractor is responsible for checking and verifying all levels and dimensions and shall report all discrepancies to the Architect and obtain clarification prior to commencing work.

Upon notice in writing, the Architect will provide written/graphic clarification or supplementary information regarding the intent of the Contract Documents.

The Architectural drawings are to be read in conjuction with all other Contract Documents including Project Manuals and the Structural, Mechanical and Electrical Drawings. Positions of exposed or finished Mechanical or Electrical devices, fittings and fixtures are indicated on the Architectural Drawings. Locations shown on the Architectural Drawings shall govern over Mechanical and Electrical Drawings. Mechanical and Electrical items not clearly located will be located as directed by These documents are not to be used for construction unless specifically noted for such purpose. This Drawing is for Information Only 18716 2384 2158 \_\_ROOF DRAIN /\_ROOF DRAIN 11 RE-ISSUED FOR SITE PLAN CONTROL
9 RE-ISSUED FOR SITE PLAN CONTROL 24-09-05 24-07-26 2.0% 2.0% 1.9% 6 ISSUED FOR COORDINATION 23-10-23 23-03-30 23-03-06 4 ISSUED FOR SITE PLAN CONTROL 3 ISSUED FOR COORDINATION 4475 4475 4701 ISSUE RECORD Project1 Studio Incorporated | 613.884.3939 | mail@project1studio.ca 266 Park 2158 266 Park Street Ottawa, On SCUPPER SCUPPER AR RMK PROJ SCALE 2223 1:50 **ROOF PLAN** 1 ROOF PLAN
A105 SCALE: 1:50