

- This drawing is the property of the Architect and may not be reproduced or used without the expressed consent of the Architect.

 Drawings are not to be scaled. The Contractor is responsible for checking and verifying all levels and dimensions and shall report all discrepancies to the
- Architect and obtain clarification prior to commencing work.

 Upon notice in writing, the Architect will provide written/graphic clarification or supplementary information regarding the intent of the Contract Documents. The Architectural drawings are to be read in conjuction with all other Contract Documents including Project Manuals and the Structural, Mechanical and
- Electrical Drawings. Positions of exposed or finished Mechanical or Electrical devices, fittings and fixtures are indicated on the Architectural Drawings. Locations shown on the Architectural Drawings shall govern over Mechanical and Electrical Drawings.
- Mechanical and Electrical items not clearly located will be located as directed by
- These documents are not to be used for construction unless specifically noted for such purpose.

- 9 RE-ISSUED FOR SITE PLAN CONTROL
- 23-03-30 23-03-03

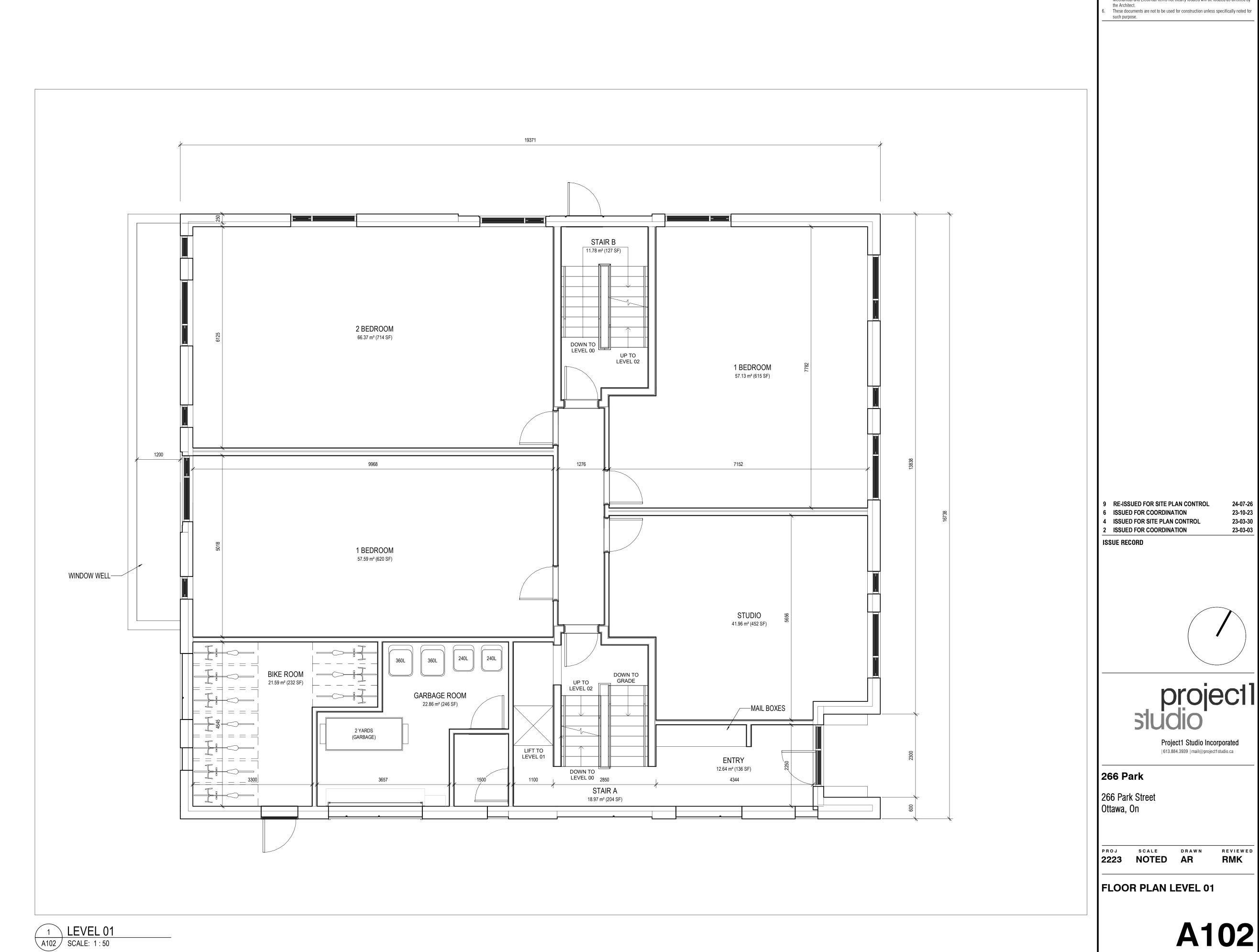


24-07-26

23-10-23



| 613.884.3939 | mail@project1studio.ca



This drawing is the property of the Architect and may not be reproduced or used without the expressed consent of the Architect.

Drawings are not to be scaled. The Contractor is responsible for checking and verifying all levels and dimensions and shall report all discrepancies to the


Architect and obtain clarification prior to commencing work. Upon notice in writing, the Architect will provide written/graphic clarification or supplementary information regarding the intent of the Contract Documents. The Architectural drawings are to be read in conjuction with all other Contract Documents including Project Manuals and the Structural, Mechanical and

Electrical Drawings. Positions of exposed or finished Mechanical or Electrical devices, fittings and fixtures are indicated on the Architectural Drawings. Locations shown on the Architectural Drawings shall govern over Mechanical and Electrical Drawings.

Mechanical and Electrical items not clearly located will be located as directed by These documents are not to be used for construction unless specifically noted for

9 RE-ISSUED FOR SITE PLAN CONTROL 6 ISSUED FOR COORDINATION

4 ISSUED FOR SITE PLAN CONTROL 2 ISSUED FOR COORDINATION



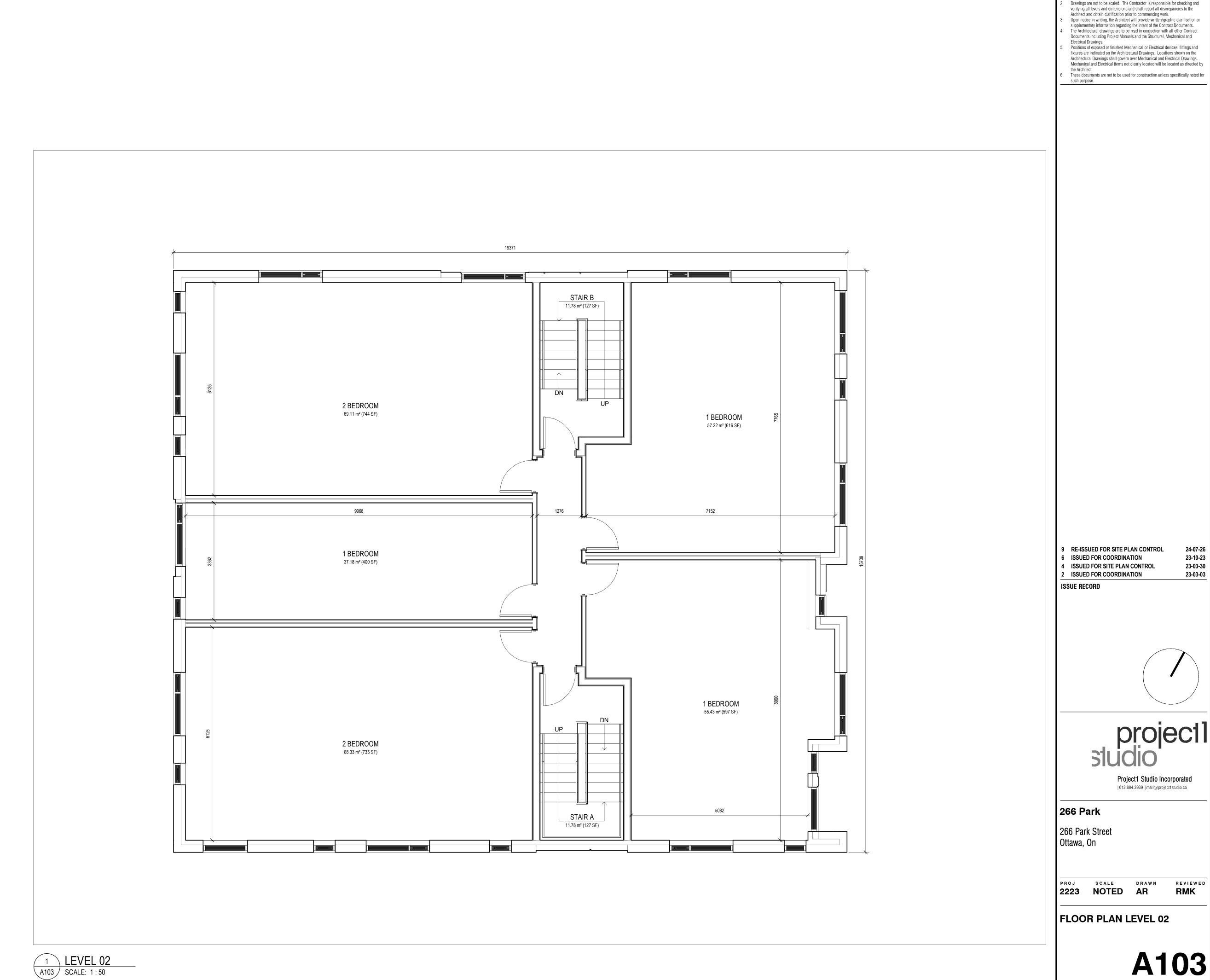
24-07-26

23-10-23

23-03-30 23-03-03

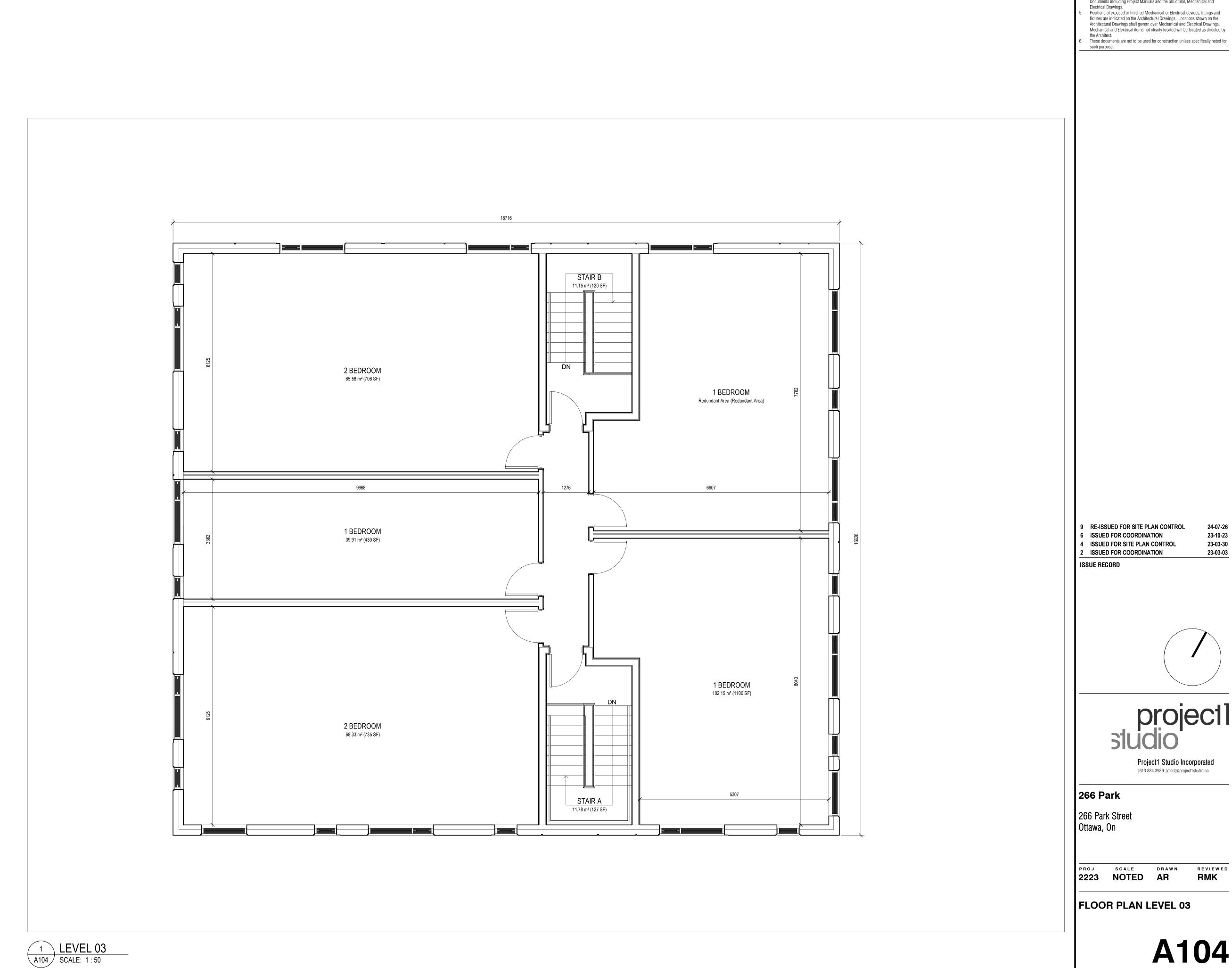
Project1 Studio Incorporated | 613.884.3939 | mail@project1studio.ca

FLOOR PLAN LEVEL 01



This drawing is the property of the Architect and may not be reproduced or used without the expressed consent of the Architect.

Drawings are not to be scaled. The Contractor is responsible for checking and verifying all levels and dimensions and shall report all discrepancies to the



This drawing is the property of the Architect and may not be reproduced or used without the expressed consent of the Architect.

Drawings are not to be scaled. The Contractor is responsible for checking and verifying all levels and dimensions and shall report all discrepancies to the

Architect and obtain clarification prior to commencing work.

Upon notice in writing, the Architect will provide written/graphic clarification or supplementary information regarding the intent of the Contract Documents.

The Architectural drawings are to be read in conjuction with all other Contract

Documents including Project Manuals and the Structural, Mechanical and

Mechanical and Electrical items not clearly located will be located as directed by

These documents are not to be used for construction unless specifically noted for such purpose.

9 RE-ISSUED FOR SITE PLAN CONTROL 6 ISSUED FOR COORDINATION

24-07-26

23-10-23

23-03-30 23-03-03

Project1 Studio Incorporated | 613.884.3939 | mail@project1studio.ca

